




The easy way to prepare for and pass your UK student visa interview.



As part of your application to study in the UK, you will have to complete a student visa interview. Sometimes, this is also known as a "credibility interview" to show that you are a genuine student entering the country to study.

The credibility interview is an important part of the UK visa application process. However with just a bit of preparation, there is nothing to worry about once you understand the process and the possible questions.

In this document, we explain how to prepare for a visa interview. From what to expect on the day to common UK visa interview questions, we share everything you need to know to get through the process.





A UK student visa interview is a personal meeting that forms a crucial part of the UK visa application process. It's an opportunity for visa officers to ensure that you are a genuine applicant. Typically lasting around 30 minutes, the interview can take place either in person at a Visa Application Centre (VAC) or online via Skype.

During the interview, visa officers will inquire about several key areas:

- 1. Your immigration and educational background.
- 2. Your personal and financial circumstances, including any dependents.
- 3. Your reasons for choosing to study in the UK and your future plans.

Moreover, part of the interview process involves assessing your English language proficiency to ensure that you have the necessary skills to study effectively in the UK.



A UK student visa interview is a personal meeting that forms a crucial part of the UK visa application process. It's an opportunity for visa officers to ensure that you are a genuine applicant. Typically lasting around 30 minutes, the interview can take place either in person at a Visa Application Centre (VAC) or online via Skype.

During the interview, visa officers will inquire about several key areas:

- 1. Your immigration and educational background.
- 2. Your personal and financial circumstances, including any dependents.
- 3. Your reasons for choosing to study in the UK and your future plans.

Moreover, part of the interview process involves assessing your English language proficiency to ensure that you have the necessary skills to study effectively in the UK.



Is a UK visa interview compulsory for all applicants?

No, a UK visa interview is not mandatory for all applicants. Whether an interview is required depends on the discretion of the UK Visa and Immigration (UKVI). Typically, interviews are conducted for applications that are deemed complex or if additional information or clarification is needed.





What is the purpose of the UK visa interview?

The UK visa interview serves several purposes:


# 1. Verification of Information:

The interview enables the visa officer to verify the details provided in the visa application and supporting documents. They may ask questions to clarify certain aspects to ensure accuracy and authenticity.

# 2. Assessment of Eligibility:

It helps the visa officer evaluate the applicant's eligibility for the visa category they are applying for. Questions may relate to the applicant's background, purpose of travel, financial status, ties to their home country, and other relevant factors.





# 3. Confirmation of Intentions:

The interview allows the visa officer to understand the applicant's intentions for travelling to the UK. They may inquire about planned activities in the UK and the intended duration of stay.

# 4. Addressing Concerns:

If there are any concerns or discrepancies in the application or supporting documents, the interview provides an opportunity for the applicant to address them and provide further information or clarification.

5. Evaluation of English Language Proficiency: In certain visa categories, such as student visas, the interview may also serve to assess the applicant's English language proficiency.






Overall, the UK visa interview ensures the accuracy of information, assists in evaluating eligibility, addresses concerns, and may evaluate English language proficiency where necessary.








# How to prepare for the UK student visa interview:

Ultimately, it is your responsibility as a visa to provide full, accurate and detailed replies. Therefore, preparation and pre-interview research are important so you can provide correct answers. To help you get ready for the interview, we have provided an overview of the information to focus on before your interview.







Here are some key aspects to consider and prepare for the UK student visa interview:

### 1. Course Details:

Familiarize yourself with the modules and curriculum of your chosen course by reviewing the institution's online prospectus. Be prepared to discuss how your course aligns with your long-term goals and career aspirations. Avoid mentioning any intentions of working in the UK immediately after graduation, as this may suggest that academic study is not your primary motivation.


## 2. Personal Statement:

Re-read your personal statement submitted during the university application process. This will help you recall your reasons for studying and prepare you to discuss other universities or countries you considered.

# 3. Accommodation and University Location:

Research the city where your university is located and familiarize yourself with the campus and surrounding areas. Having knowledge about your university's location demonstrates genuine interest and commitment to studying in the UK.





## 4. Finances and Funding:

Understand the financial aspects of studying in the UK, including tuition fees, accommodation costs, and living expenses. Be clear about your budget and funding plans, and ensure you can provide evidence of sufficient funds to support your studies.


## 5. Language Skills:

Practice and improve your English language fluency, as effective communication is essential during the interview. Engage in regular conversations in English with friends and family, and consider watching British movies and series to familiarize yourself with the language and local slang.

By thoroughly preparing for each of these aspects, you can confidently navigate the UK student visa interview and demonstrate your genuine intentions and suitability for studying in the UK.







# Top tips for passing the UK visa interview:

With some practice and pre-interview preparation, you will be ready to pass the visa interview and focus on your studies.

## Before the Interview


Here, we share some of our top tips to consider before the interview:

Practice in front of the mirror: Answering the expected questions in front of a mirror can improve your confidence and help you work on your body language.

Practice through a mock interview: Mimic the interview environment by asking a friend or family member to act as the interviewer.


Additionally, your university might offer services to help you prepare for the visa interview, including practice sessions with staff members.





During the interview, it's crucial to make some final preparations to ensure you're ready for the big day. Here are some tips to consider:

- 1. <u>Dress professionally:</u> Treat the visa interview like a job interview and dress smartly. A professional appearance will create a positive first impression and boost your confidence.
- 2. <u>Greet the visa officer</u>: When you enter the interview room, greet the visa officer politely and introduce yourself. Offer a firm handshake and say good morning or good afternoon. This simple gesture demonstrates confidence and sets a positive tone for the interview.
- 3. <u>Listen Attentively</u>, Respond Clearly: During the interview, it's crucial to listen carefully and respond clearly. Pay close attention to the interviewer and provide concise answers that directly address the question. While you can add additional points to your response, avoid straying too far off topic.
- 4. <u>Communicate Effectively</u> If you find yourself struggling during the interview, don't hesitate to communicate with the interviewer. For example, if you're having difficulty understanding a question, politely ask, "Could you please repeat or rephrase the question?" Similarly, if the interviewer's pace is too fast for you, politely request, "Could you please speak more slowly?" It's also acceptable to inform the interviewer of any challenges you're facing, but remember to do so in a professional and respectful manner.
- 5. <u>Practice Honesty and Authenticity:</u> During the interview, it's essential to be honest and authentic. If you don't know the answer to a question, politely admit it rather than attempting to bluff your way through. Visa officers are skilled at discerning honesty, so it's best to be genuine.
- 6. Avoid Exaggeration and Overstatement: Stay true to yourself and avoid exaggerating or overstating your qualifications. You don't need to oversell your abilities or achievements. Remember, you've already received an acceptance letter from a university, so there's no need to embellish. The visa officer is primarily interested in assessing your intentions, so be sincere and genuine in your responses.



### Example UK Visa Interview Questions and Answers

When answering <u>UK student visa</u> interview questions, give as many specific details as possible.

With this in mind, it helps to prepare short responses to some common UK interview questions for student visa applications so you're not caught off guard on the day.


Remember officials are only interested in understanding if you are a genuine student. Don't feel too much pressure when answering UK visa interview questions. Answer truthfully, calmly and openly and, most importantly, be yourself.

Here are some questions you're likely to face:

Studies and Course of Study

- Question: What is the name of the university or educational institution you will be attending in the UK?
  - Answer: Provide the specific name of the university or institution where you have been accepted. For example, "I will be attending a well-known university in the UK called [University Name]."
- Question: Which course or program have you applied for at the university?
  - Answer: Clearly state the name of the course or program you have applied for. For instance, "I have applied for a [Course Name] program at [University Name]."
- Question: Can you provide the Confirmation of Acceptance for Studies (CAS) reference number?
  - Answer: Yes, provide the CAS reference number exactly as given in your acceptance letter. For example, "Yes, my CAS reference number is XXXXXXXX."





#### How did you hear about the university and its courses?

Explain briefly how you learned about the university, such as "I discovered [University Name] through extensive research on university rankings and recommendations from professors and alumni."

### How long is the duration of your course in the UK?

State the duration of your course, such as "The program I'll be pursuing is a [duration] course."

Can you explain how the course you have chosen aligns with your academic and career background? Share how the program complements your undergraduate degree and enhances your career prospects, like "The [Course Name] program complements my undergraduate degree in [Your Major], and it will equip me with specialised skills needed for my career in [Your Field]."

What are your long-term academic goals, and how will studying in the UK help you achieve them? Share your long-term academic goals, such as "My long-term academic goal is to [your academic goal], and studying in the UK will provide me with valuable skills and knowledge to achieve it."

Can you describe any extracurricular activities you plan to participate in while studying in the UK? Mention any extracurricular activities you plan to engage in, like "I plan to participate in [mention extracurricular activities] to enhance my overall experience and broaden my skill set."


Have you made any travel arrangements, such as flight bookings and accommodation, for your move to the UK?

Confirm if you have made necessary travel arrangements, like "Yes, I have made necessary travel arrangements for my move to the UK, including booking a flight and arranging temporary accommodation."

## Are you aware of the university's support services for international students?

Confirm that you are aware of the support services available to international students, like "Yes, I am aware of the university's support services available to international students, such as orientation programs and academic advisors."





### Finances and funding:

### How do you intend to finance your studies and living expenses in the UK?

Share your financing plans, like "I intend to finance my studies and living expenses through personal savings, a student loan, and potential part-time work opportunities allowed under my visa."

# Can you provide evidence of your financial ability to cover the costs of your studies and living expenses in the UK?

Confirm that you can provide the necessary evidence, like "Yes, I can provide necessary evidence, including bank statements and a letter from my sponsor, to demonstrate my financial capability."

## Have you received any scholarships or financial aid for your studies in the UK?

State whether you have received scholarships or financial aid, like "Unfortunately, I did not receive any scholarships for this program, but I am diligently working to secure other financial resources."

## How will you manage your finances while studying abroad?


Share your financial management plan, like "I plan to create a budget and monitor my expenses closely during my stay in the UK to ensure I manage my finances responsibly."

# Are you aware of the visa conditions and restrictions, including work rights, during your study in the UK?

Confirm that you are aware of the visa conditions and restrictions, like "Yes, I am aware of the visa conditions and understand the restrictions, including the work rights allowed during my study."

Can you explain any arrangements you have made for travel insurance during your stay in the UK? Confirm that you have arranged for travel insurance, like "Yes, I have arranged for comprehensive travel insurance that covers my entire stay in the UK, including medical and emergency coverage."





### Finances and funding:

### How do you intend to finance your studies and living expenses in the UK?

Share your financing plans, like "I intend to finance my studies and living expenses through personal savings, a student loan, and potential part-time work opportunities allowed under my visa."

# Can you provide evidence of your financial ability to cover the costs of your studies and living expenses in the UK?

Confirm that you can provide the necessary evidence, like "Yes, I can provide necessary evidence, including bank statements and a letter from my sponsor, to demonstrate my financial capability."

## Have you received any scholarships or financial aid for your studies in the UK?

State whether you have received scholarships or financial aid, like "Unfortunately, I did not receive any scholarships for this program, but I am diligently working to secure other financial resources."

## How will you manage your finances while studying abroad?


Share your financial management plan, like "I plan to create a budget and monitor my expenses closely during my stay in the UK to ensure I manage my finances responsibly."

# Are you aware of the visa conditions and restrictions, including work rights, during your study in the UK?

Confirm that you are aware of the visa conditions and restrictions, like "Yes, I am aware of the visa conditions and understand the restrictions, including the work rights allowed during my study."

Can you explain any arrangements you have made for travel insurance during your stay in the UK? Confirm that you have arranged for travel insurance, like "Yes, I have arranged for comprehensive travel insurance that covers my entire stay in the UK, including medical and emergency coverage."





#### What steps have you taken to ensure a smooth financial transition to the UK?

Share the steps you have taken, like "I have set up a UK bank account and informed my home bank of my travel plans to avoid any issues with international transactions."

# How do you plan to handle any unexpected financial challenges that may arise during your stay in the UK?

Share your plan for handling unexpected financial challenges, like "I have set aside an emergency fund to address any unforeseen expenses, and I can rely on support from family if needed."

# Can you provide details of any financial sponsorship or support from family members during your studies?


Confirm if you have financial sponsorship or support, like "Yes, my family will be providing financial support during my studies, and I have necessary documentation, such as a sponsorship letter, to support this."

## Are you familiar with the cost of living in the city where the university is located?

Confirm that you have researched the cost of living, like "Yes, I have researched the cost of living in [City Name] and have budgeted accordingly to manage my expenses."







### Personal background and travel history

### Have you travelled abroad before? If yes, where have you been?

Share your travel experiences, like "Yes, I have travelled to [list of countries] for vacations and educational trips, which has given me exposure to diverse cultures and academic environments."

### Do you have any family members or relatives in the UK?

State whether you have family members or relatives in the UK, like "No, I do not have any family members or relatives in the UK. My sole purpose of travel is to pursue my education."

# Can you explain any significant international experiences that have influenced your decision to study in the UK?


Share any international experiences that have influenced your decision, like "My previous international experiences have inspired me to seek further education and cultural exposure in the UK."

How do you plan to adapt to the cultural differences and living in a foreign country? Share your approach to adapting to cultural differences, like "I am excited to embrace cultural diversity and open to learning from the local community."

# Can you provide information about your support network in the UK, such as friends or acquaintances already living there?

Share your support network, if any, like "While I don't have close acquaintances in the UK, I look forward to making new friends and connecting with other international students.





#### Have you visited the UK before, or is this your first time travelling to the country?

If you have visited the UK before, mention any previous trips you've made; If it's your first time, state that it will be your first visit.

#### Can you provide information about your previous international travel experiences?

Briefly describe any previous international trips you've taken, including the countries you visited and the purpose of those travels.

#### How do you plan to manage any homesickness or cultural adjustments while studying in the UK?

Explain that you are mentally prepared to deal with homesickness and cultural adjustments, and you look forward to embracing the new environment.

#### Do you have any family members or friends currently living in the UK?

If you have any family members or friends in the UK, disclose their relationship to you and how they might support you during your stay. If not, state that you do not have any relatives in the country.

#### What motivated you to choose the UK as your study destination over other countries?

Mention the factors that attracted you to study in the UK, such as the quality of education, the university's reputation, and the cultural experiences it offers.

#### Have you visited the UK before, or is this your first time travelling to the country?

If you have visited the UK before, mention any previous trips you've made. If it's your first time, state that it will be your first visit.

#### Can you provide information about your previous international travel experiences?

Briefly describe any previous international trips you've taken, including the countries you visited and the purpose of those travels.

#### How do you plan to manage any homesickness or cultural adjustments while studying in the UK?

Explain that you are mentally prepared to deal with homesickness and cultural adjustments, and you look forward to embracing the new environment.

#### Do you have any family members or friends currently living in the UK?

If you have any family members or friends in the UK, disclose their relationship to you and how they might support you during your stay. If not, state that you do not have any relatives in the country.

#### What motivated you to choose the UK as your study destination over other countries?

Mention the factors that attracted you to study in the UK, such as the quality of education, the university's reputation, and the cultural experiences it offers.



# **About Us**

Redefining your journey to success through exclusive study abroad insights and opportunities.

# What We Do

An end-to-end student concierge that goes above and beyond to meet the needs of their students.

# Why Us

Edvantage is Pakistan's first online university application hub, and the most innovative and progressive consultancy in the country.

## **Our Service**

- Consulting
- Booking accommodation
- Applying for scholarships
- Pre & post-arrival support
- Visa applications

# **Contact Us**

- **2** +923072901406
- info@edvantageconsultants.com
- edvantageconsultants.com