





The easy way to prepare for and pass your USA student visa interview.



American universities like Harvard, MIT, Yale, Stanford, and Brown are renowned worldwide for their academic excellence and vibrant student communities. They attract a large number of international students, but if you're considering studying at any of these prestigious institutions or elsewhere in the USA, you'll need to begin the process of applying for a US student visa.

Navigating the US student visa application process may seem daunting initially. Understanding the requirements and preparing for the visa interview can be overwhelming. However, fret not! In this guide, we offer comprehensive tips and advice to help you ace your US student visa interview, ensuring a smooth start to your American study journey.





How to prepare for the US student visa interview:


Before the interview: Prepare

The first step to any successful interview (whether it's university admissions, job interviews or visa applications) is the prep work!

There are a few things you need to have in place, such as your application form, letter of acceptance and financial evidence – so it's worthwhile getting started early to avoid any last-minute panic.

Here are the key things you need when preparing for the US student visa interview:

- Submit your application: Most countries in the world have an American embassy, and this is where you can pick up your US student F1 visa form.
 - You can also <u>apply online</u>, but either way this is the start of applying for the US Student Visa.
- Organize your documents: When preparing for the US student visa interview, make sure you have all your documentation in place!
 - This will include items such as your visa application form, letter of university acceptance, your passport or valid travel document and financial evidence.
 - If you're currently applying for the US student visa, here's a handy <u>list of all</u> the documents you'll need.
- Think positive: Now this isn't strictly necessary, but if you're planning on studying in the USA it's time to start channelling that famous American optimism. Think about your interview and really visualize yourself walking away with that visa. Go on, you've got this!



How to prepare for the US student visa interview:


Before the interview: Prepare

The first step to any successful interview (whether it's university admissions, job interviews or visa applications) is the prep work!

There are a few things you need to have in place, such as your application form, letter of acceptance and financial evidence – so it's worthwhile getting started early to avoid any last-minute panic.

Here are the key things you need when preparing for the US student visa interview:

- Submit your application: Most countries in the world have an American embassy, and this is where you can pick up your US student F1 visa form.
 - You can also <u>apply online</u>, but either way this is the start of applying for the US Student Visa.
- Organize your documents: When preparing for the US student visa interview, make sure you have all your documentation in place!
 - This will include items such as your visa application form, letter of university acceptance, your passport or valid travel document and financial evidence.
 - If you're currently applying for the US student visa, here's a handy <u>list of all</u> the documents you'll need.
- Think positive: Now this isn't strictly necessary, but if you're planning on studying in the USA it's time to start channelling that famous American optimism. Think about your interview and really visualize yourself walking away with that visa. Go on, you've got this!




Attending your interview

Now that you've got the preparation done and all your documents in place, the real process begins – your interview. This might seem like a daunting prospect, but don't worry. Keep the following US Student F1 Visa interview tips in mind, and you'll be set for success.

- Create a good first impression: Remember that positive visualisation? Well it's time to use it!
 - Your interviewer (and translator, if applicable) are solely here to make your visa decision, so make sure to remain friendly, polite, and as calm as possible during the interview. This will not only create a good first impression, but help you think a little clearer too.
- Listen to each question carefully: The interview questions (more on these later) are not designed to catch you out or trick you, but you do need to answer them correctly. Your answers should be well-thought-out so just like in any exam, make sure you're answering the question actually asked.
 - One of the best student visa interview tips is to plan a few responses in advance. This will help especially if you suffer from interview nerves.
- Practice your English: Your visa interviewer will speak to you in English, and expect you to do the same.
 - If English isn't your first language and you're feeling a little rusty, it's worthwhile putting in a bit of practice before the big day.






Attending your interview

Now that you've got the preparation done and all your documents in place, the real process begins – your interview. This might seem like a daunting prospect, but don't worry. Keep the following US Student F1 Visa interview tips in mind, and you'll be set for success.

- Create a good first impression: Remember that positive visualisation? Well it's time to use it!
 - Your interviewer (and translator, if applicable) are solely here to make your visa decision, so make sure to remain friendly, polite, and as calm as possible during the interview. This will not only create a good first impression, but help you think a little clearer too.
- Listen to each question carefully: The interview questions (more on these later) are not designed to catch you out or trick you, but you do need to answer them correctly. Your answers should be well-thought-out so just like in any exam, make sure you're answering the question actually asked.
 - One of the best student visa interview tips is to plan a few responses in advance. This will help especially if you suffer from interview nerves.
- Practice your English: Your visa interviewer will speak to you in English, and expect you to do the same.
 - If English isn't your first language and you're feeling a little rusty, it's worthwhile putting in a bit of practice before the big day.






Common USA student visa interview questions:

During the interview, you'll be asked a series of questions by the interviewer about your desire to study abroad. These questions aren't difficult to answer, but they can be disarming if you aren't expecting them.

Here's a few of the most common USA student visa interview questions and advice on how to handle each one.

- Why are you going to study in the US? This is an easy one; tell the interviewer what you plan to study and why. What is it about the country, your academic institution or particular course that really appeals?
- What major are you going to study? The same advice applies here. Answer the question honestly and let your passion for your subject shine through. Studying abroad is an exciting prospect after all!
- What will you specialise in for your degree? See? There's really nothing to worry about! These are straightforward questions designed to understand your personal motivations for study.
- Why are you continuing your education? Broader questions such as this can seem trickier, but just think about your long-term goals. What dream job could your course help you achieve?
- Can you not study in your home country? This question isn't meant entirely literally (although there might not be an appropriate course in your home country). Think about explaining why you think studying abroad is best for you.






Common USA student visa interview questions:

During the interview, you'll be asked a series of questions by the interviewer about your desire to study abroad. These questions aren't difficult to answer, but they can be disarming if you aren't expecting them.

Here's a few of the most common USA student visa interview questions and advice on how to handle each one.

- Why are you going to study in the US? This is an easy one; tell the interviewer what you plan to study and why. What is it about the country, your academic institution or particular course that really appeals?
- What major are you going to study? The same advice applies here. Answer the question honestly and let your passion for your subject shine through. Studying abroad is an exciting prospect after all!
- What will you specialise in for your degree? See? There's really nothing to worry about! These are straightforward questions designed to understand your personal motivations for study.
- Why are you continuing your education? Broader questions such as this can seem trickier, but just think about your long-term goals. What dream job could your course help you achieve?
- Can you not study in your home country? This question isn't meant entirely literally (although there might not be an appropriate course in your home country). Think about explaining why you think studying abroad is best for you.





General student visa interview tips

Still worried about the interview? That's fine. It's okay to be nervous! Here are some last-minute student visa interview tips and tricks to help you feel more confident:

- Get a good night's sleep and eat properly before your interview. You'll be able to answer questions best if you're well-rested and refreshed.
- Think about your answers to the typical questions beforehand. Practice saying these answers in your head (or to a friend!), so you feel confident about doing it for real in the interview.
- Make sure you're polite and greet every person in the interview before you get started. Good manners make a good first impression, and these really do matter.
- Be yourself. Your interviewers will know if you're trying to pretend to be someone you're not. So relax and let your passion for your studies shine through.

Final advice

Applying for the US student visa can be frightening at first, but with a calm demeanour, plenty of answer practice and that all-important paperwork – you'll be off to a great start. Just remember that the winning strategy for success is to be you. Studying abroad is a wonderful experience, and you are right to be excited about it! Let your strengths and passion shine through during the interview, and you'll be awarded that US student visa in no time.






You must bring specific documents with you when you go for your F-1 visa interview. These documents include:

- I-20/SEVIS form issued by the US university you plan to attend
- A completed DS-160 visa application form
- · Receipts of your visa application fee and SEVIS receipt fee
- Visa appointment letter
- Passport and a recent passport photo (taken within the last six months)
- Academic documents including transcripts, certificates, standardized test scores (SAT, TOEFL, etc.), and diplomas
- Documents proving your financial and personal ties to your homeland, as well as your mandatory return after completing your course in the US
- Proof of relationship with your sponsor, if applicable (e.g., birth certificate, information about the sponsor's employment, and pay statement)
- Bank statements and other proof of finances





Common Types of Student Immigration Interview Questions


US F-1 visa interview questions are designed to show why you will be traveling to the US and establish your status as a legitimate student. Be prepared to answer specific, personal questions for the student visa interview about your reasons for attending college or university in the US. Before your interview, you can study examples of American embassy interview questions for a student visa in advance so you can prepare effectively.

There are five categories most US F-1 visa interview questions will be based on:

- 1. Study plans
- 2. University choice
- 3. Academic capability
- 4. Financial status
- 5. Post-graduation plans

Let us take a look at F-1 student visa interview questions and answers for each category.





Common Study Plan Questions and Answers

Here is a list of possible F-1 visa interview questions on your study plans in the United States.


Q: Why do you want to study in the US?

Tip: Tell your interviewer what convinced you to study in the US. For example, you could focus on how the US is the most popular destination for higher education among international students and has some of the world's best universities. US universities also offer support for international students, a flexible education system, cultural diversity, top-ranked programs, and more. You could discuss how international students like you come to the US to connect with students from around the world in a welcoming community, and in the US you can improve your English language skills. You can also highlight special circumstances, like the degree you wanted to pursue is not available in your home country.

Q: Why can't you continue your education in your home country?

Tip: With this visa interview question, you can discuss the difference in the quality of education in your country and the US. As the US has a large number of topranked universities, you could tell the interviewer that receiving a degree from a world-class institution in the US is one of your goals. If applicable, you could also talk about how the area of study you want to major in is not available in your home country. Additionally, you could go over the differences in course structure, facilities, and faculty between universities in your home country and the US.





Q: What are you planning to study?


Tip: Tell your interviewer about the area of study you want to major in. For example, if you want to major in computer science, you can discuss how you want to make an impact in industries like health care and education through technology. If you want to major in business, go over how business degree programs are versatile and offer high-paying career possibilities. By confidently answering US F-1 visa interview questions, you can prove that you are a legitimate international student who wants to study in the US!

Q: Have you been to the United States before?

Tip: If you have been to the US, tell the visa officer the reasons behind your previous trips, such as a vacation, to attend a training program, or for medical reasons. If you have not been to the US before, simply say that you have not yet had an opportunity to travel or study there.







Why You Chose the University You Are Planning to Attend

By asking F-1 visa interview questions about your university choices in the US, the visa officer expects to understand your academic skills and why you chose the university you wish to attend. Do not forget that international students that are accepted by top-ranked universities will have better chances for a <u>F-1 student visa</u>.

Common University Questions and Answers:

Here are some US F-1 visa interview questions that cover why you chose the university you wish to attend in the US.


Q: Why did you choose this university?

Tip: In your response, show the interviewer that you have researched the university well and explain why it is the best choice to study your major. You should be able to tell how you will benefit from the ranking of the university, faculty, programs, student organizations, alumni network, and more. For example, if notable figures are alumni of the university you plan to attend, you can highlight them.

Q: How many different universities did you apply to?

Tip: You may or may not have been accepted by all the universities you applied to. Make sure to be straightforward and give honest answers to your visa officer. For example, if you received an acceptance letter from only one of the six US universities you applied to, tell the truth. The visa officer will appreciate your honesty.





Why You Chose the University You Are Planning to Attend

By asking F-1 visa interview questions about your university choices in the US, the visa officer expects to understand your academic skills and why you chose the university you wish to attend. Do not forget that international students that are accepted by top-ranked universities will have better chances for a <u>F-1 student visa</u>.

Common University Questions and Answers:

Here are some US F-1 visa interview questions that cover why you chose the university you wish to attend in the US.


Q: Why did you choose this university?

Tip: In your response, show the interviewer that you have researched the university well and explain why it is the best choice to study your major. You should be able to tell how you will benefit from the ranking of the university, faculty, programs, student organizations, alumni network, and more. For example, if notable figures are alumni of the university you plan to attend, you can highlight them.

Q: How many different universities did you apply to?

Tip: You may or may not have been accepted by all the universities you applied to. Make sure to be straightforward and give honest answers to your visa officer. For example, if you received an acceptance letter from only one of the six US universities you applied to, tell the truth. The visa officer will appreciate your honesty.





Your Academic History and Record of Achievements

Even though you have already been accepted at a US college or university, the interviewer may still want to know if you are capable of being successful in your studies in the US. Your interviewer may ask you to share your test scores, English language proficiency levels, and/or high school transcripts. These factors will help them determine whether you will be able to excel as a student in the institution you wish to attend.

Q: What are your test scores?

Tip: Share the scores you obtained for each test you took, including English language tests like Test of English as a Foreign Language (TOEFL) and International English Language Testing System exam (IELTS), as well as any standardized tests you have taken (e.g., GRE, GMAT, and ACT and SAT).


Q: How well can you speak English?

Tip: TOEFL and IELTS demonstrate your ability to speak, write, read, and understand the English language. Although your application has already been accepted by the university you wish to attend, you can mention your TOEFL and IELTS scores to the interviewer to show your dedication and commitment to building your English-speaking skills. Tell the visa officer that you look forward to improving your English-speaking skills further by being part of an international community in the US.

Q: Can you share your high school transcripts?

Tip: You should have all important paperwork ready and available at your visa interview, including your high school transcripts, passport, DS-160 confirmation page, F-1 visa application payment receipt, a copy of your visa photo (make sure your <u>visa photo meets all requirements</u>), and I-20 from the college or university where you have been accepted. So, when your interviewer asks for a particular document, you can then simply hand it over.





Common Financial Questions and Answers

Here is a list of questions the visa interviewer may ask about your financial stability that the visa interviewer may ask.

Q: How are you planning to finance your education?

Tip: Go over how much your tuition and fees cost, and how you plan to cover these expenses while you are enrolled at your US university. Remember, do not mention how much you will be able to earn in the US! Instead, tell the visa officer that earning a degree from a US college or university will increase the chances of landing a high-paying job in your home country.

Q: Who is sponsoring you?


Tip: If you have obtained a scholarship to study in the US, share this with the interviewer and include all relevant details. If your parents are your sponsors, make sure to mention their names; if someone else is sponsoring you, mention their name and your relationship (e.g., "My uncle, James Lee, is paying for my education.").

Q. What is the profession of your sponsor?

Tip: The visa officer is expected to understand your sponsor's finances and if they are truly capable of funding your higher education in the US. Before you attend the interview, make sure to have a good idea about your sponsor's profession and income sources. When asked, clearly outline the nature of their work and their commitment to paying for your education.

Q: Do you plan on working while you are studying in the US?

Tip: As a student on a F-1 student visa, you will be able to work part time on campus for a maximum of 20 hours per week while your academic term is in session, and work full time during academic breaks. You could tell your interviewer that you wish to focus on your studies and work on campus if you get an opportunity to do so.



Common Post-Graduation Questions and Answers

Here are some immigration interview questions you could be asked about your post-graduation plans.

Q: Do you plan to return to your home country after completing your studies?

Tip: Make sure to tell the visa officer that you have strong ties to your home country, such as your relationships with your family, partner, close friends, business, and property that you wish to get back to. The visa officer needs to understand that you have strong reasons and motivation to return home after completing your studies.

Q: Do you have family, relatives, or friends in the US?

Tip: Make sure to give an honest answer. If you have any immediate family member or a relative who lives in the US, tell the interviewer about them. If you have friends living in the US, you can mention them, too.

Q: Do you have a job or career in mind post-graduation?

Tip: As an international student on an F-1 visa, you will be entering the US as a non-immigrant. You need to specify to the visa officer that you do not intend to remain in the US after your graduation, and plan to return to your home country to work. Mention what you plan to do after returning home.





About Us

Redefining your journey to success through exclusive study abroad insights and opportunities.

What We Do

An end-to-end student concierge that goes above and beyond to meet the needs of their students.

Why Us

Edvantage is Pakistan's first online university application hub, and the most innovative and progressive consultancy in the country.

Our Service

- Consulting
- Booking accommodation
- Applying for scholarships
- Pre & post-arrival support
- Visa applications

Contact Us

- **2** +923072901406
- info@edvantageconsultants.com
- edvantageconsultants.com